
# Investor Briefing

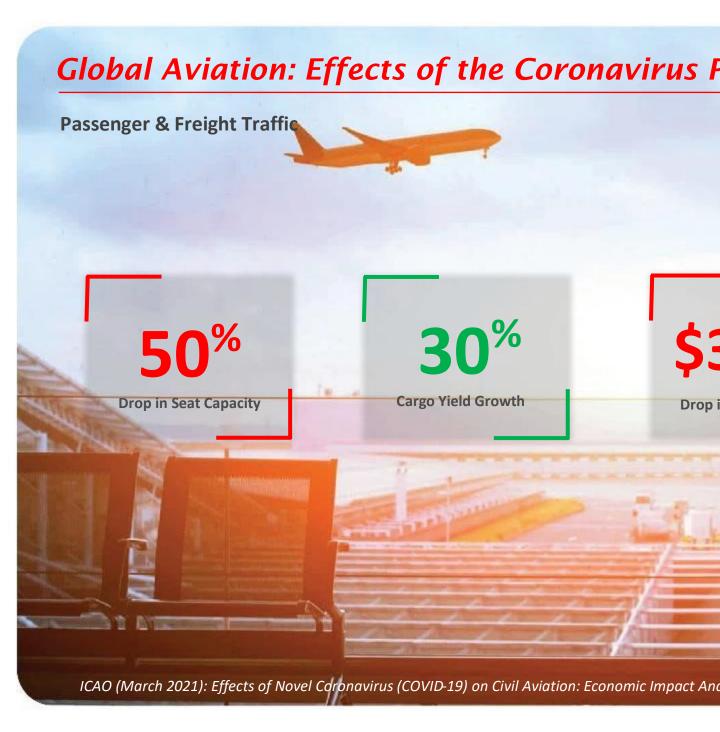
FY 2020 Results Presentation 23<sup>rd</sup> March 2021



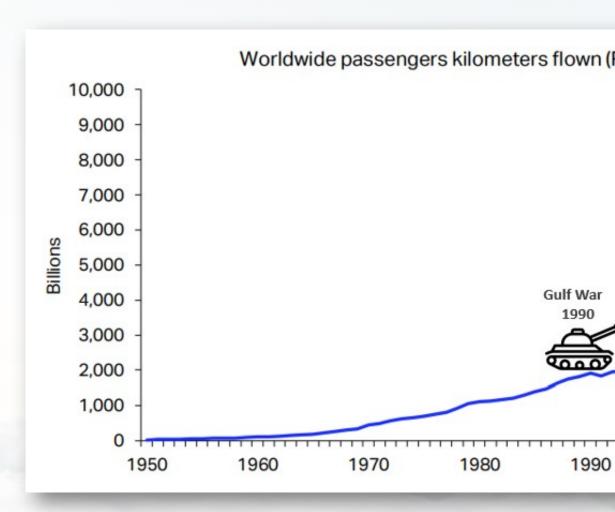
### Agenda

- Market Perspectives
- Financial Results
- Future Outlook





## Global Aviation Revenue Passenger Kilometr Performance in 2020 (RPK)



- COVID-19 remains the biggest shock to hit the aviation industry since World War 11.
- The pandemic has seen Global RPK's shrink by an average of 66% in 2020

## Performance of Select Global Airlines in 202

### **Legacy Carriers N. America**



Loss	US \$ 12.4 Bn
Aircraft No	800
Loss per aircraft	US \$ 15.5 Mn



Loss		US \$ 8.9 Bn	
	Aircraft No	882	
	Loss per aircraft	US \$ 10 Mn	



Loss	US \$ 7.1 Bn	
Aircraft No	828	
Loss per aircraft	US \$ 8.5 Mn	



Loss	US \$ 0. 5 Bn
Aircraft No	54
Loss per aircraft	US \$ 9 Mn

### Low Cost Carriers N. Amer



Loss	US \$ 1.
Aircraft No	800
Loss per aircraft	US \$ 1.6

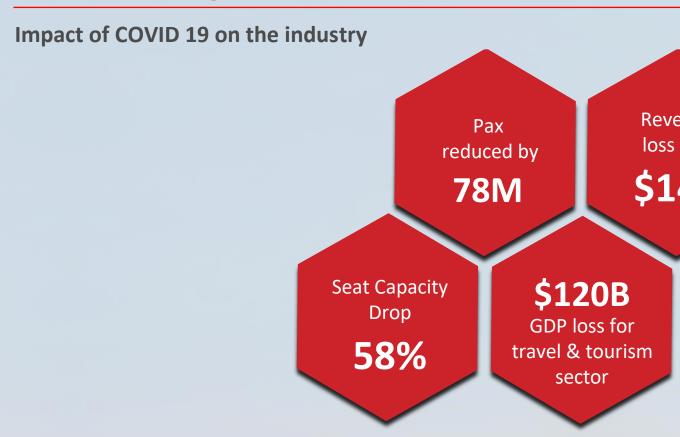


Loss	US \$ 1.3
Aircraft No	291
Loss per aircraft	US \$ 4.4



Loss	US \$ 1.3
Aircraft No	272
Loss per aircraft	US \$ 4.7

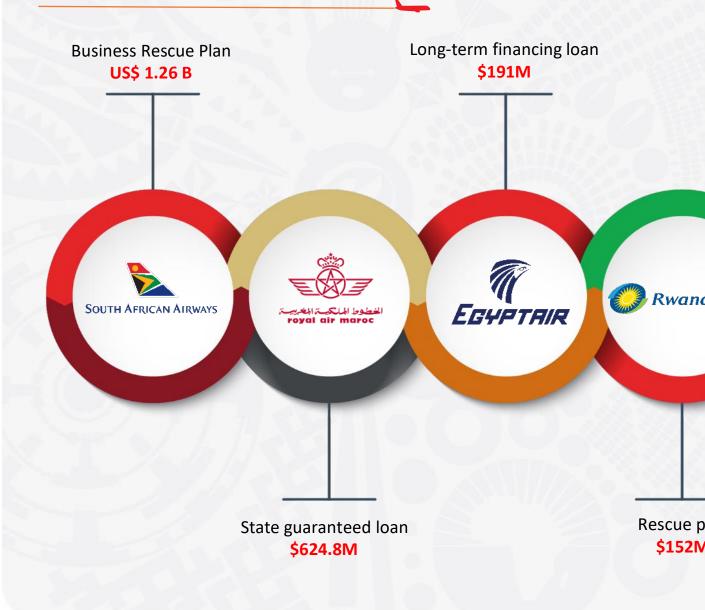
### **Aviation in Africa**



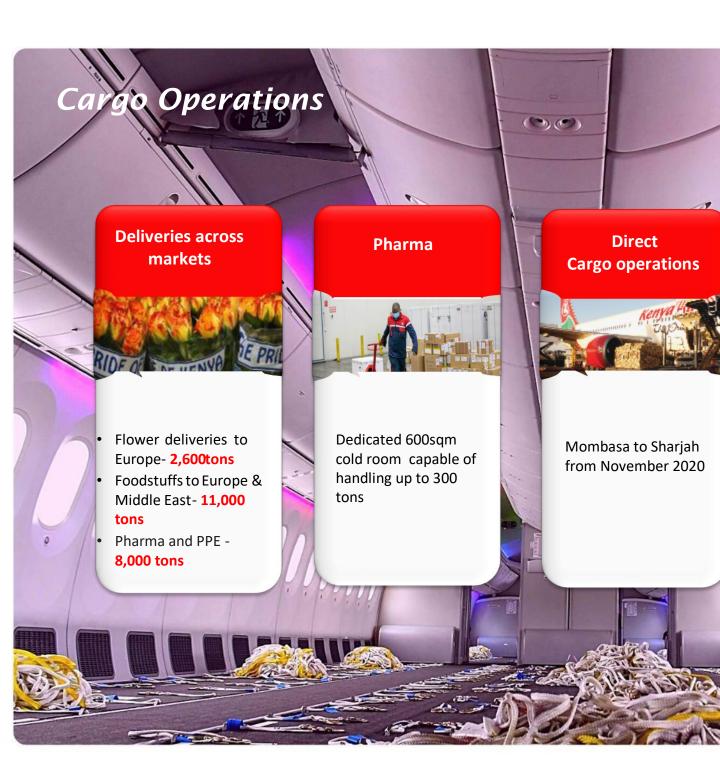
Source: AFDB (Nov 2020) - An Effective Response to COVID-19 Impacts on Africa's Aviation Sector& https://www.icao.int/Newsroom/Pages/2020-passenger-totals-drop-60-percent-as-COVID19-assault-on-intercontinues.aspx

STATE OF THE PARTY OF

## Government Support to Airlines







### **Innovation**



### Fahari Hub Set-up

Ideas are developed & implemented.

Success include;

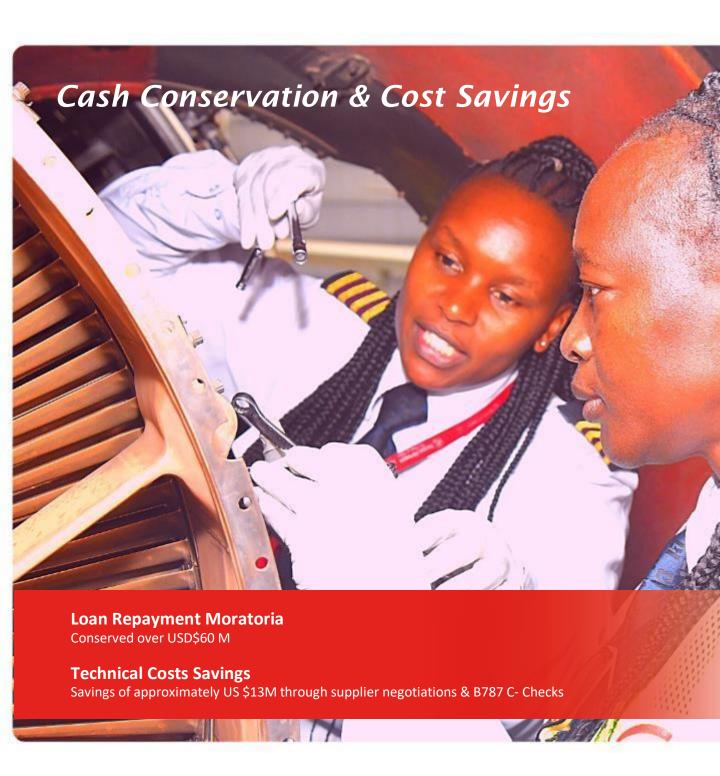
- Regional cargo
- operations
- Charters



### **KQ Fahari Aviation**

- Developed Business Unfor Unmanned aircraft systems.
- Acquired 4 training drones.







### **Operational Highlights**



=68%
Available Seat KMs
CY 5,292 mil
PY 16,731 mil



-66%

Passenger Numbers
CY I.8 mil
PY 5.2 mil



-28%
Cargo Volumes
CY 49,418 Tonnes
PY 68,264 Tonnes



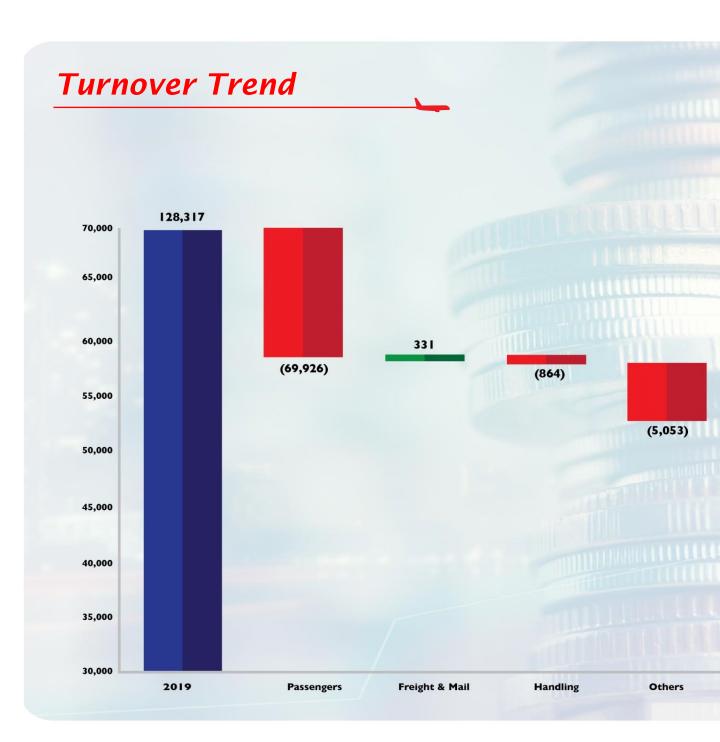
-60% Block Hours CY 67,437 PY 169,773

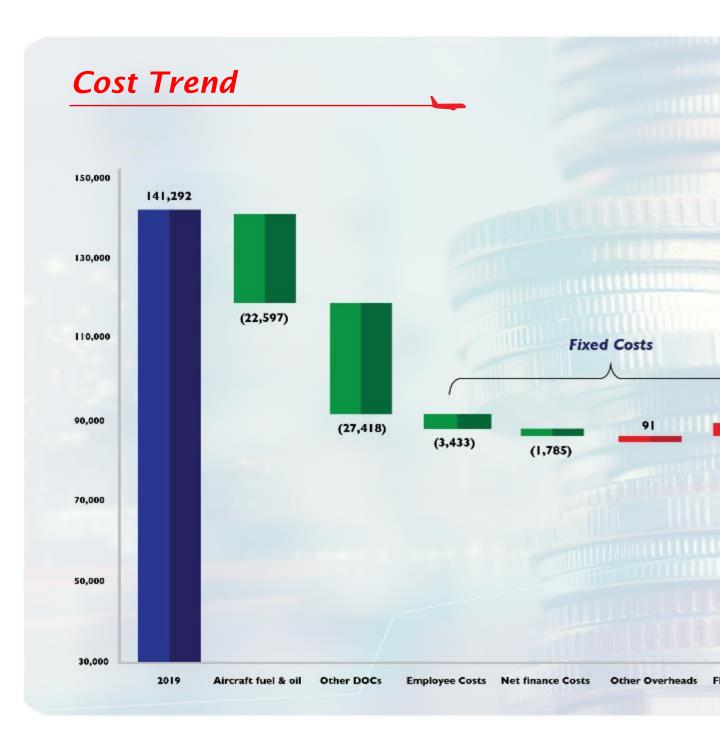
Key

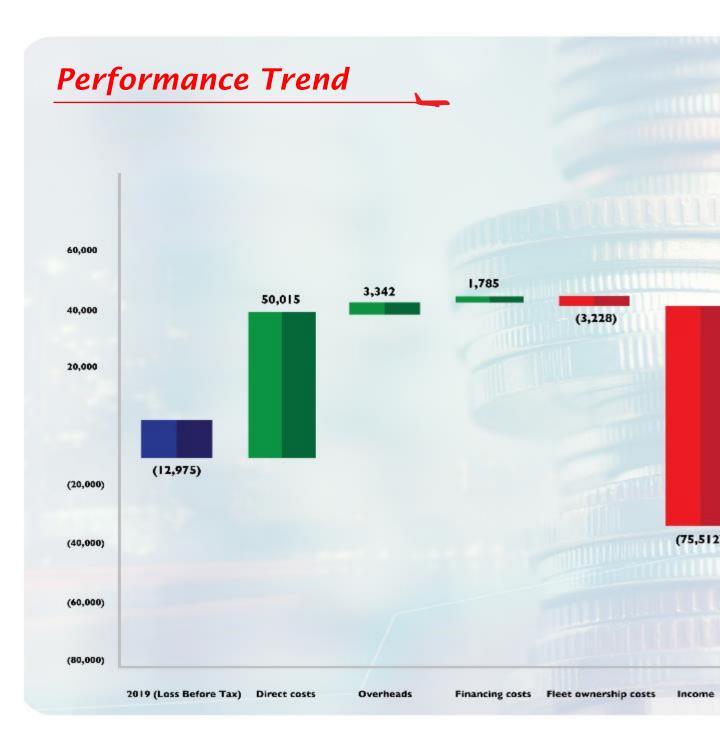
CY - Current Year


PY – Previous Year





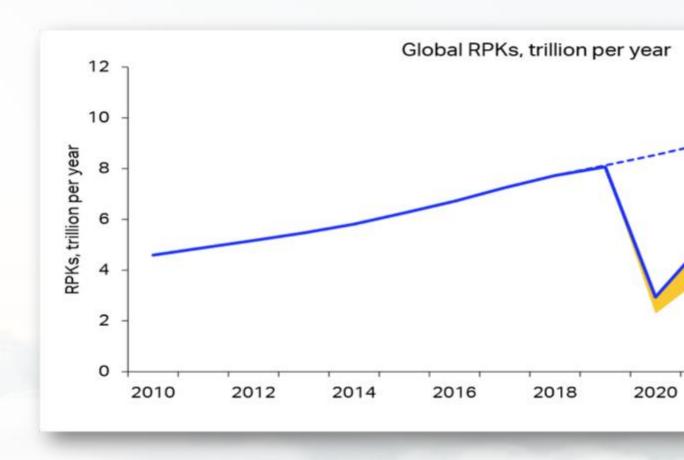






## **Projected Demand Recovery IATA**

Revenue Passenger Kilometers (RPK) forecasts downgraded; 2019 regained only by 2024 75% growth now forecast for 2021 but RPKs still 36% below 2019 levels



Source: IATA/Tourism Economics' Air Passenger Forecasts, July 2020

## **Looking Ahead**

#### **Aviation in Africa**



#### **PRE COVID-CHALLENGES**

Intra-African connectivity levels among the lowest in the world Limited to/from Central/Western Region

Air transport is unaffordable for the average African population 2 to 3 times higher than in other regions

**Infrastructure limitations**Airports and Air Navigation Services



#### **COVID CHALLENGES**

**Dramatic drop in demand**Adequate stimulation packages by governments needed

Airline related Jobs at Risk
3.1 million jobs could be lost if airlin
collapse and could fall by \$28B

## Crisis to Opportunity



Reform the National Civil
Aviation framework:
Even out the field, competitiveness



**Develop Partnerships**To support the Airlines
growth aspirations



Innovation
Respond to new & future market trends using digital technology & data



**Growth**Continue building financially sustainable network & fleet

