KQ INVESTOR BRIEFING FY2021

ON THE PATH TO RECOVERY



Overview of Global & Africa Aviation





Global Aviation Performance Passenger & Freight Traffic

2.2B Passengers flown

> FY 2020: 1.8B FY 2019: 4.5B



FY 2020: 6,014 FY 2019: 13,646 67.2[%] Passenger Load Factor

> FY 2020: 64.8% FY 2019: 82.6%

1.9B Cargo Yield Growth

FY 2019: 4.5B

51.8B Global airline net loss

FY 2020: Net Loss 137.7B FY 2019: Net profit \$26.4B

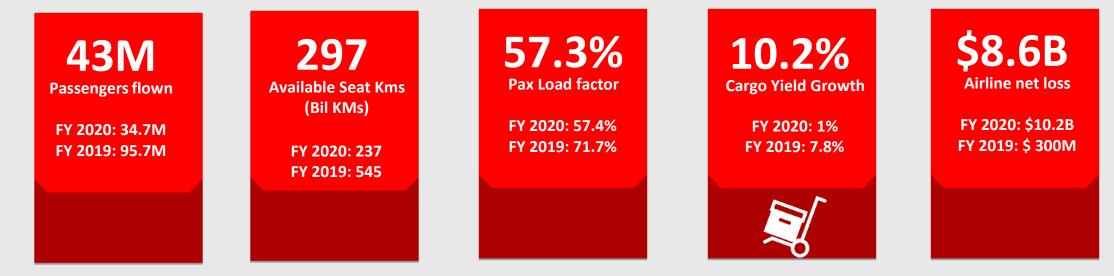
Source: IATA : "Passenger Demand Recovery Continued in 2021 but Omicron Having Impact. Center for Aviation (CAPA) Official Aviation Guide, Aviation Analysis.





Aviation Performance in Africa

Passenger & Freight Traffic



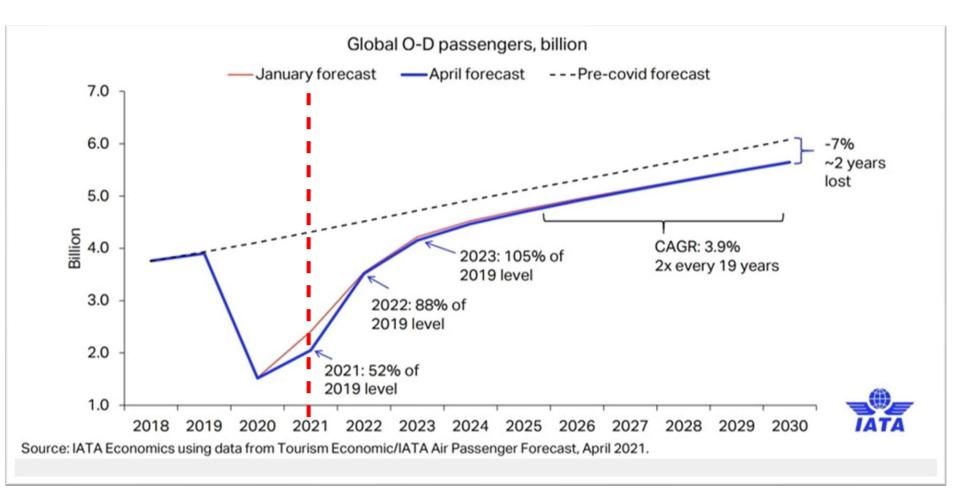
Source: "Passenger Demand Recovery Continued in 2021 but Omicron Having Impact." <u>Www.iata.org</u>, <u>www.iata.org/en/pressroom/2022-releases/2022-01-25-02/</u>. Center for Aviation (CAPA) Official Aviation Guide, Aviation Analysis.






Global Aviation Revenue Passenger Kilometres

Global Aviation Air travel faces long haul to recovery









Business Review

DREAMJLINER



11.842

R

Cargo Operations



Deliveries across markets 63,000 tons

Fresh Flowers, Fruits, and Vegetable

Fresh Meat Exports to the Middle East Electronic consumer, machinery, and Fashiongoods

FY2020: 49,000 tons

B787 Preighter

Second repurposed freighter Added extra capacity- 9,000 tons

Southern Africa Cargo Operations Between JNB, HRE, LLW DAR- 1,400 tons

Pharma Vaccines and pharmaceutical supporting Covid 19 recovery -3,000 tons



Fleet Decisions

Aircraft Lease Power by the Hour Arrangement

- Over Kes 10 B savings
- Reduced lease rentals
- 2-year extensions of leases

Post Covid Fleet Optimisation

Redelivered 2 aircraft

• 50% waiver in early termination & redelivery costs.

Sub Lease of B777-300

• Extension of term with Turkish Airways





Partnerships & Codeshares : Increasing Connectivity

Vipper.Com

Partnership Intermodal interline agreement Connectivity to Europe destinations through AMS, Paris & London

South African Airways

Strategic Partnership Agreement.

Congo Airways
Partnership ACMI: 2 Embraer E190







British Airways

Codeshare: Connectivity to UK destinations on reciprocal basis

Italia Transporto Aereo

Codeshare: Connectivity to Europe through AMS, Paris & London (codeshare)





Innovation

Fahari Aviation



Certification

- Acquired KCAA Certification for both Operations and Training
- Acquisition of UAS for Operations & Training (11 drones)



Business Activities

- KWS Animal Census at Taita Hills
- Demo for KENGEN at Ol Karia
- Boeing Test Inspection -1st African Airline to participate

Fahari Innovation



Innovation Hub

- Fahari Innovation challenge for Entrepreneurs
- Hackathons
- KQ Intrapreneurship
 Program
- Africa Aviation Innovation
 Summit



Partnerships

- Boeing
- Embraer
- Airbus
- General Electric
- Strathmore University
- QHALA, SNDBX, ALGUM CAPITAL





Burghan G

Marketing & Brand Visibility

- 848+ Million viewers across 150 countries
- 85+ Million advertising value equivalent



ca



2021 Awards

World Travel Awards

- Africa's Leading Airline Business Class
- Africa's Leading Airline

LinkedIn Talent Awards

• Best Employer Brand

East African Quality Brand: Big platinum Award

Best Express Air Cargo Service Provider

2021 Kenya E-commerce Awards

• Best e-commerce travel & tourism brand


Mobile App Awards- Kenya

Mobile App of the year -Onboarding Experience





Operational Highlights

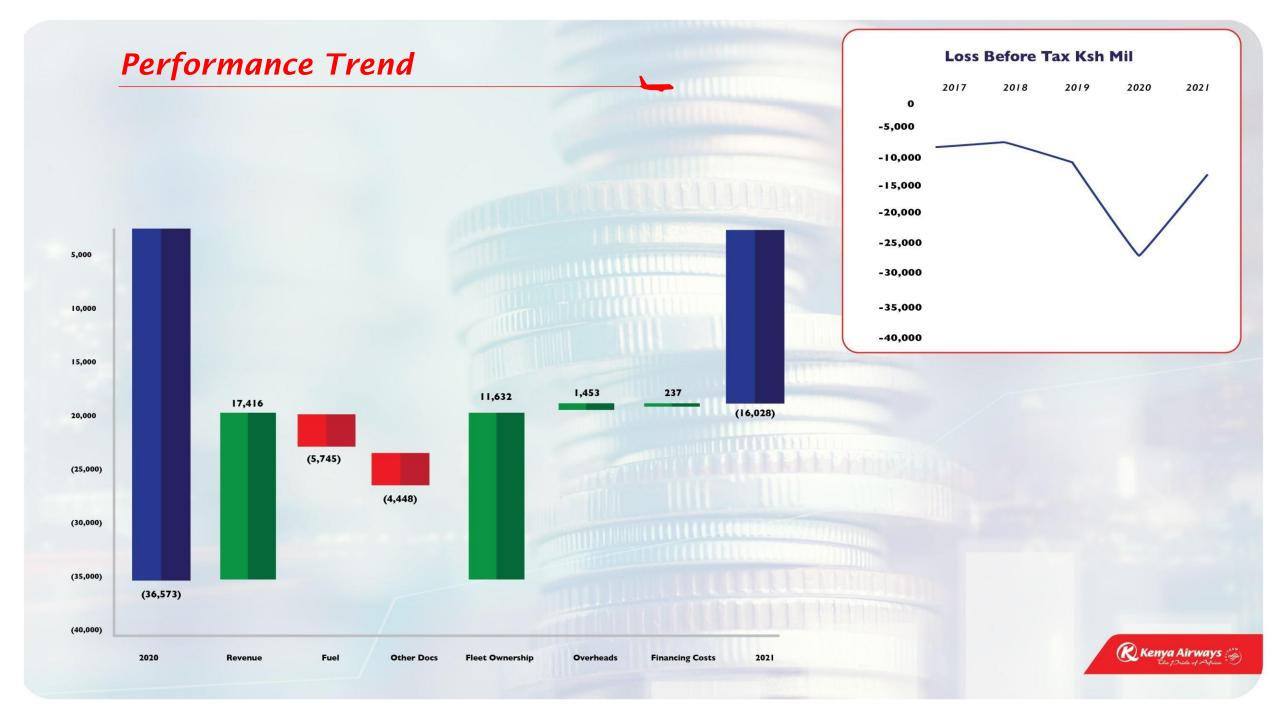














Summary of Consolidated Income Statement

	2021	2020
	KShs. Mil	KShs. Mil
Total Income	70,221	52,805
Total Operating Costs	(77,024)	(79,916)
Operating Loss	(6,803)	(27,111)
Operating Margin %	(9.7)	(51.3)
Other costs	(9,387)	(9,524)
Interest income	162	62
Loss before Tax	(16,028)	(36,573)
Taxation	150	354
Net loss after tax	(15,878)	(36,219)
Net Margin %	(22.6)	(68.6)



Focus for 2022 & Beyond





2022 Focus Growth **Business Risk Business Reset** Revenue through growth Mitigation structure & Partnerships & culture maximization



