



Kenya Airways Contribution



24,000

Direct & indirect jobs

Direct employment by KQ is 4,000 jobs, over 20,000 indirect jobs.



Forex contribution

60% of KQ's turnover is in forex In FY2022.





250B KSH

Tourism economic recovery

In 2022, Kenya recorded 1.48 million tourist arrivals. 70% used air transport with KQ contributing the lions share.

30,000 Tons

Horticulture, Meat & Garments

Export of fresh fruits, vegetables, meat products, fish, & seafood to the Middle East and Europe. And tropical fish and garments to USA.



6.8B KSH

Direct tax contribution

KQ contributes tax payments through passenger and cargo services & additional services offered through the airline.







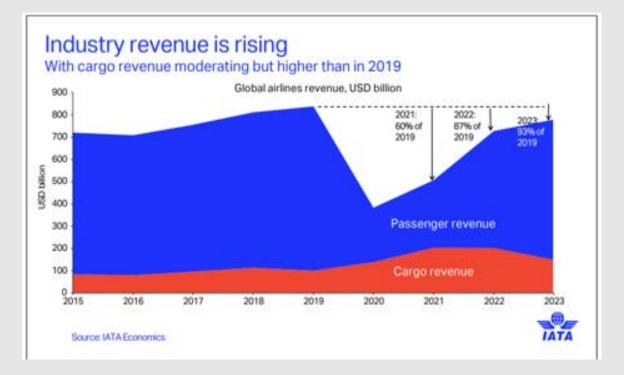
In 2022 KQ carried over 3.7 million people & ferried over 65,000 tonnes of cargo.



Global Aviation Performance

Air travel may recover more slowly than most of economy Global RPKs recover 2019 levels in 2023, 2 years behind GDP recovery



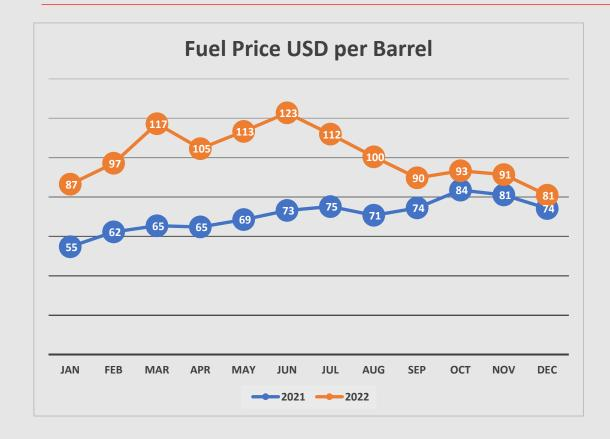


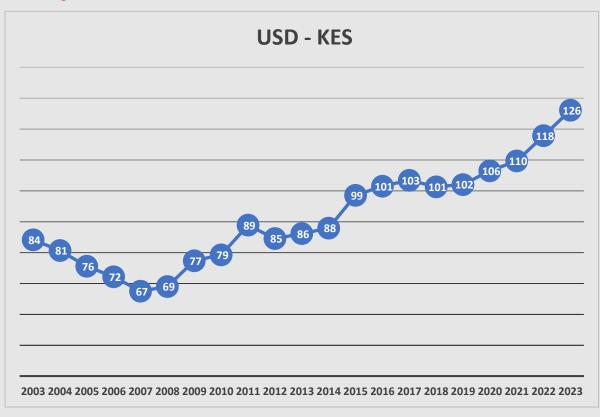
Pent-up demand for air travel has not been sensitive to slowing growth, nor to high inflation.

Cargo revenue remained significantly above 2019 levels in 2022. This is starting to reverse as passenger traffic recovers



Global Economic Environment

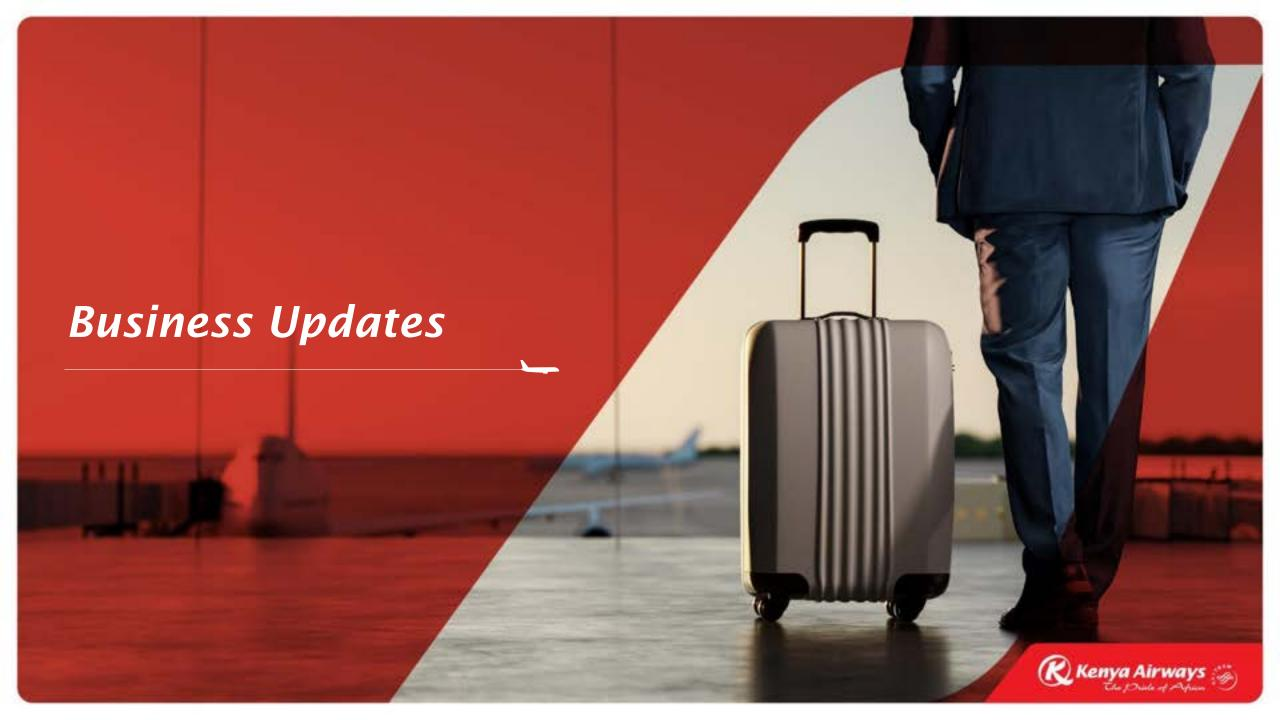




Volatility of global fuel prices

Appreciation of USD against KES





Network Growth

Network frequencies grew 27%



Mumbai 3x to 6x weekly



Mauritius
3x to 7x weekly



Kigali 5x to 11x weekly



Accra-Freetown 3x to 4x weekly



Accra-Monrovia 2x to 3x weekly



London (UK)
7x to 14x weekly



Guangzhou 1x to 2x weekly



Amsterdam 4x to 5x weekly



Paris
5x to 7x weekly



Johannesburg
21x to 24x weekly



Antananarivo 7x to 9x weekly



Zanzibar 7x to 14x weekly



New Routings







Partnerships



























Cargo Performance

3% growth in cargo tonnage





21,000 tonnes -

General Cargo products from the world to Africa





16,000 tonnes -

Fruits and Vegetables to Europe & the Middle East



9,000 tonnes -

Fresh Meat products, fish, and seafood to the Middle East and Europe



14,000 tonnes -

High Tech electronics, machinery, pharmaceuticals, and fashion goods from US, Europe and Asia to Africa.



5,000 tonnes -

Garments, Flowers, and tropical fish to the USA



Achievements



Drone cage & Drone Club.

A first in the region



Training school setup & student training on-going



Agriculture application



KenHa road Mapping



Sport partnerships



Reaching new heights, thanks to you

Kenya Airways has been awarded 4 World Travel Awards, all because of you. Africa's Leading Airline 2022

<u></u>

Africa's Leading Airline Brand 2022

W W

Africa's Leading Inflight Magazine 2022

Africa's Leading Airline - Business Class 2022

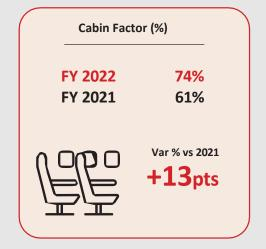




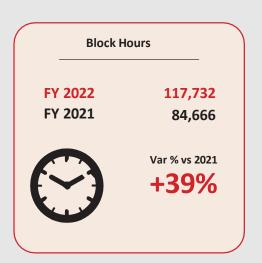
Operational Highlights











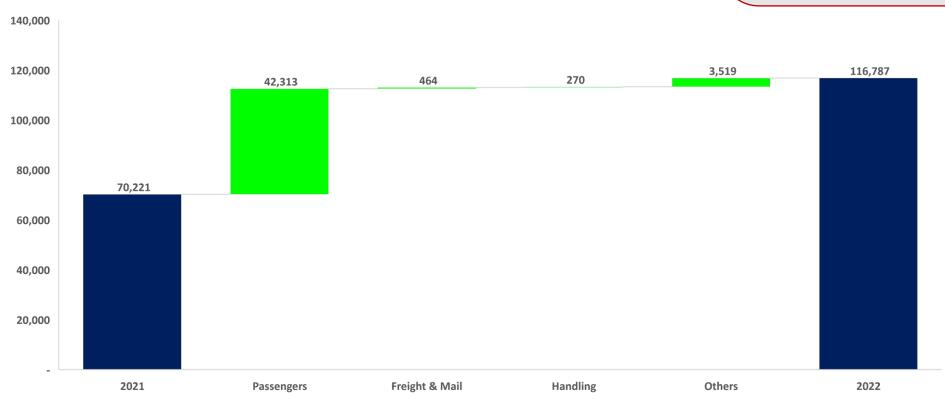






Turn Over Trend

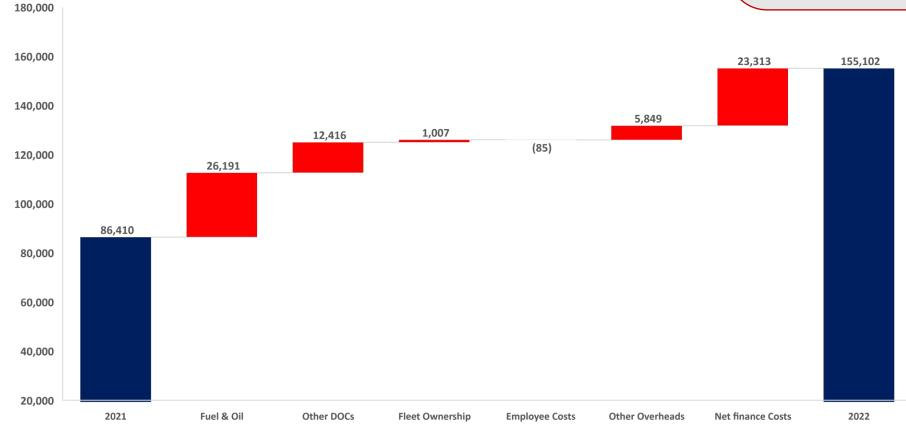






Cost Trend







Loss Before Tax KShs Mil Profit Trend 2017 2018 2019 2020 2021 2022 - 5 000 - 10 000 - 15 000 - 20 000 - 25 000 - 30 000 - 35 000 40,000 - 40 000 - 45 000 46,566 30,000 20,000 10,000 (26,191) (12,416) (10,000)(1,007) (5,764)(16,027)(20,000)(30,000) (40,000)(23,476)(38,315)(50,000)

Fleet Ownership

Overheads

Other DOCs

2021

Revenue

Fuel

Financing Costs

2022



Summary of Consolidated Income Statement

	2022 KShs. Mil	2021 KShs. Mil	YoY Change
Total Income	116,787	70,221	66%
Total Operating Costs	(122,403)	(77,024)	(59)%
Operating Loss	(5,616)	(6,803)	17%
Operating Margin %	(4.8)	(9.7)	
Other costs	(32,893)	(9,387)	(250)%
Interest income	194	162	(19)%
Loss before Tax	(38,315)	(16,028)	(139)%
Taxation	51	150	(66)%
Net loss after tax	(38,265)	(15,878)	(141)%
Net Margin %	(32.8)	(22.6)	



Customer Focus Areas



Customer Excellence Accessibility

Phase 1 telephony upgrade complete. Resourcing improvement ongoing.

Accessibility improve to 80% from lows of 40%



Check-in & Boarding Experience

Ongoing improvements in the check-in boarding and lounge experience.



On Time Performance

Improvements on efficiencies around arrival and departures ongoing.



Innovation

KQ corporate intrapreneurship program

- Employee training on innovation fundamentals.
- 5 projects completed to improve customer & employee experience.

Sustainability services

• Launch of upcycling studio

KQ Start-ups collaboration program

• Incubator services for 8 start-ups.

Myldea portal

• An idea pipeline management for KQ staff.





Looking Ahead





Journey to Profitability

