Kenya Airways PLC Half Year 2023 Investor Briefing

-KZF

XY

Kenva Airus

"The Green shoots of the restructuring process"



Agenda

- 1. Introduction of session
- 2. Industry Overview
- 3. Business Updates
- 4. Financial Highlights
- 5. Future Outlook
- 6. **Q&A**



Opening Remarks

Mr. Michael Joseph Chairman

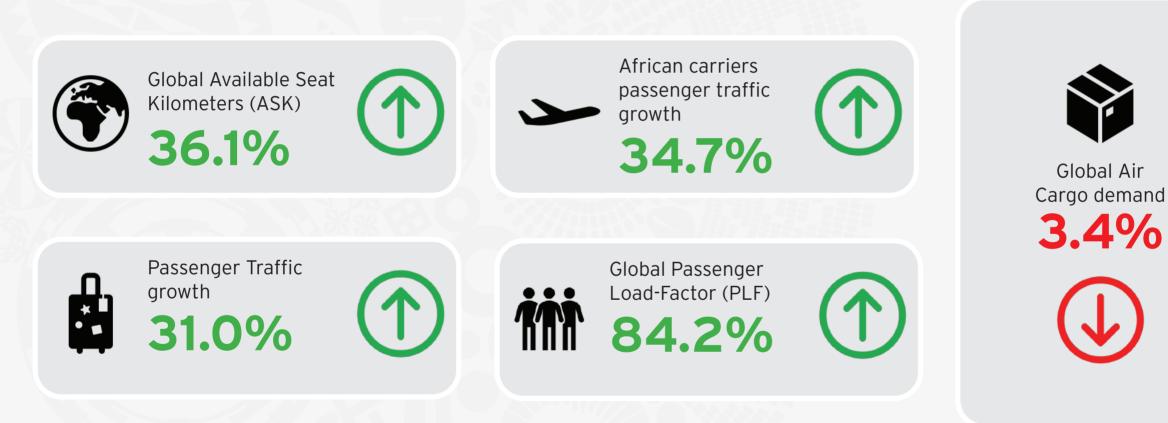


Industry Overview

Mr. Allan Kilavuka Group MD & CEO



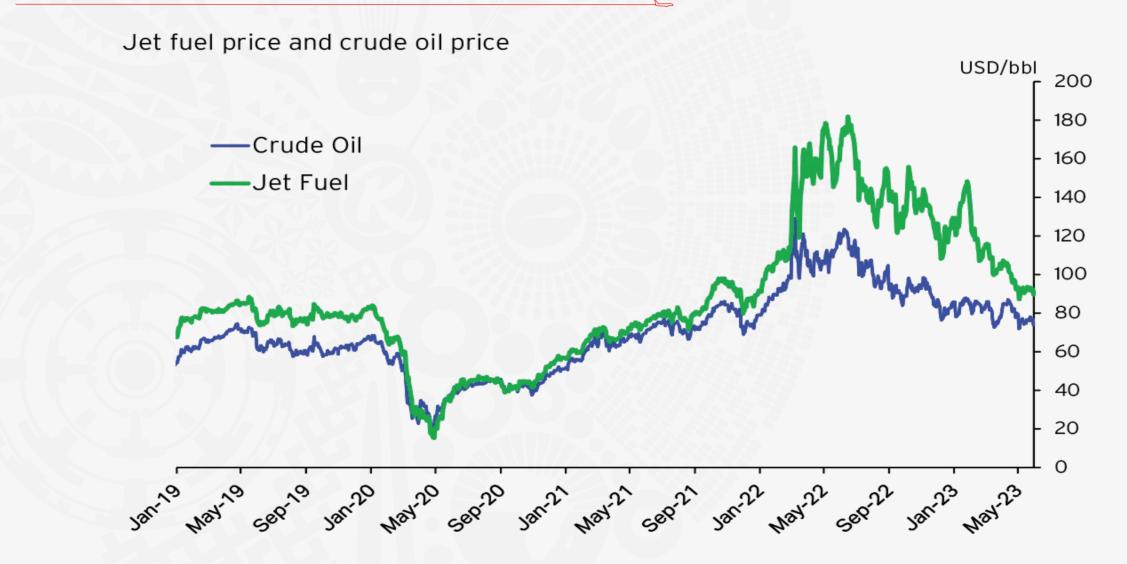
Global Aviation Performance HY23



Source: IATA's Air Passenger Market Analysis, June 2023 IATA air cargo market analysis june 2023



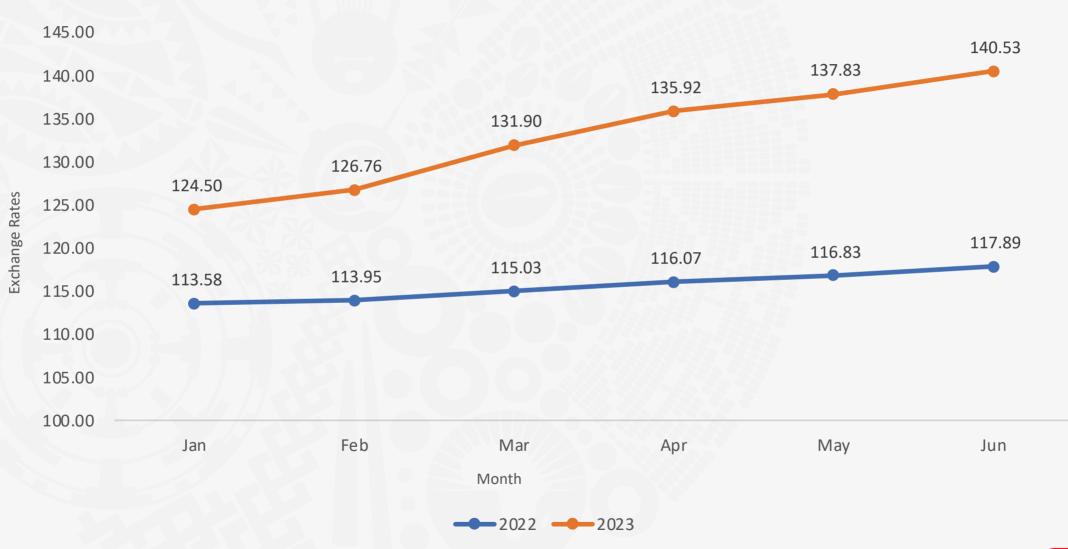
Jet Fuel & Crude Oil Price



Source: IATA Sustainability and Economics, Platts – S&P Global, Macrobond



USD: KES Exchange rates 2022 vs 2023



R Kenya Airways

Business Updates



Network Updates



Mauritius 4 weekly to Daily from January



Addis Ababa - Ethiopia 4 weekly to Daily from March



London - UK 7 to 10 times weekly from May

28% Frequency Increase



Johannesburg - South Africa 19 to 26 weekly from June



New York - USA 5 weekly to Daily from June



Khartoum - Sudan 3 weekly Suspended in June





Airline Partnerships



Expanded Codeshare

Opened up more cities in US & Canada

Destinations:

- 31 in Africa
- 57 across the U.S. & Canada

AIRFRANCE KLM GROUP

Full codeshares

- Access to majority of both Network destinations



Interline Agreement

Destinations:

- 28 in Africa
- 23 to West and South Asia, the Far East, the Indian Ocean and Middle East

fly**duba**i

Interline Agreement

- Access to Eastern Europe, middle east & India



Interline Agreement

Destinations:

- 40 in Africa
- 36 in China
- 12 International



Sports Partnership





The Sustainable Flight Challenge

- 22 airlines participated
- **155** employees directly involved
- 2 long haul flights mounted NBO-AMS-NBO.
- First African airline to use Sustainable Aviation
 Fuel (SAF) for long haul flight to Europe.
- TSFC is about embedding speed and innovation in environmental sustainability practice in the airline industry through knowledge sharing.



THE SUSTA

Customer Experience Updates

Revamped KQ Website



Inflight Revamp

Asante Rewards



Customer communications



Inflight meals Plating service for long-haul



Enhanced comfort in business Class



Real time alerts



Operational Updates



4 new Ground Power Units (GPU)



Improved Aircraft Reliability & Availabilty

Signed longterm contract for Total Component Support



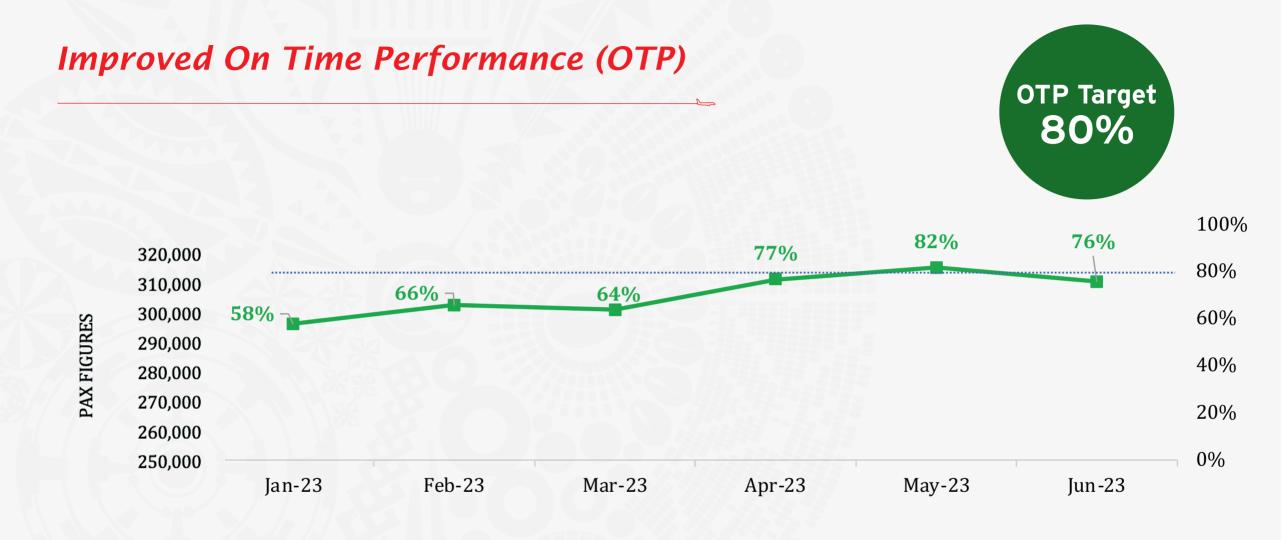
4 new electronic trucks (E-trucks)



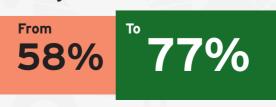
IATA CEIV Certification

- Pharma Transportation
- Warehousing



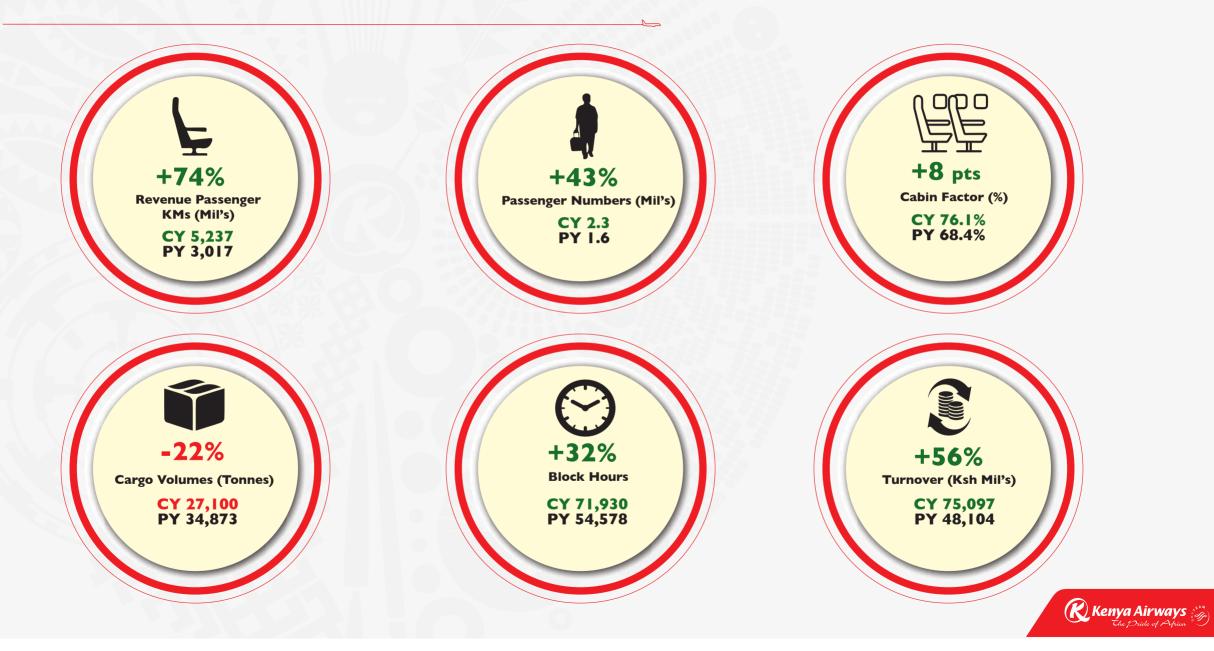








Operational Highlights



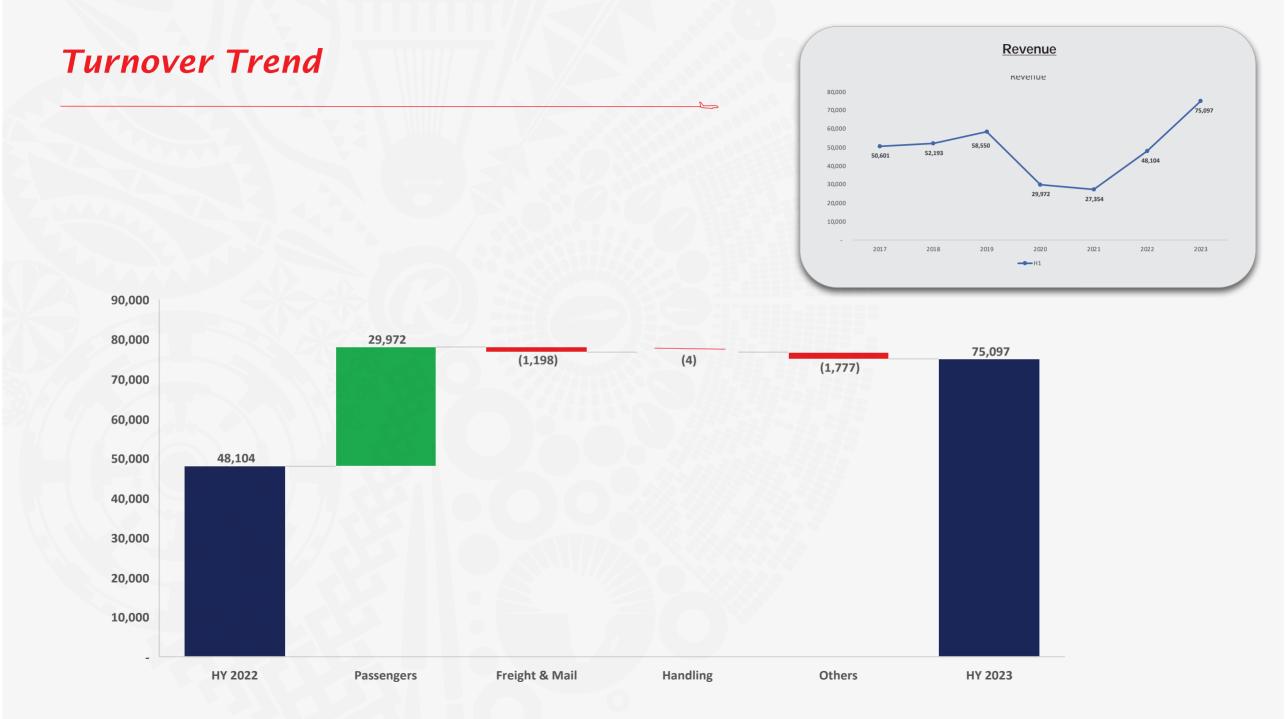
Financial Highlights

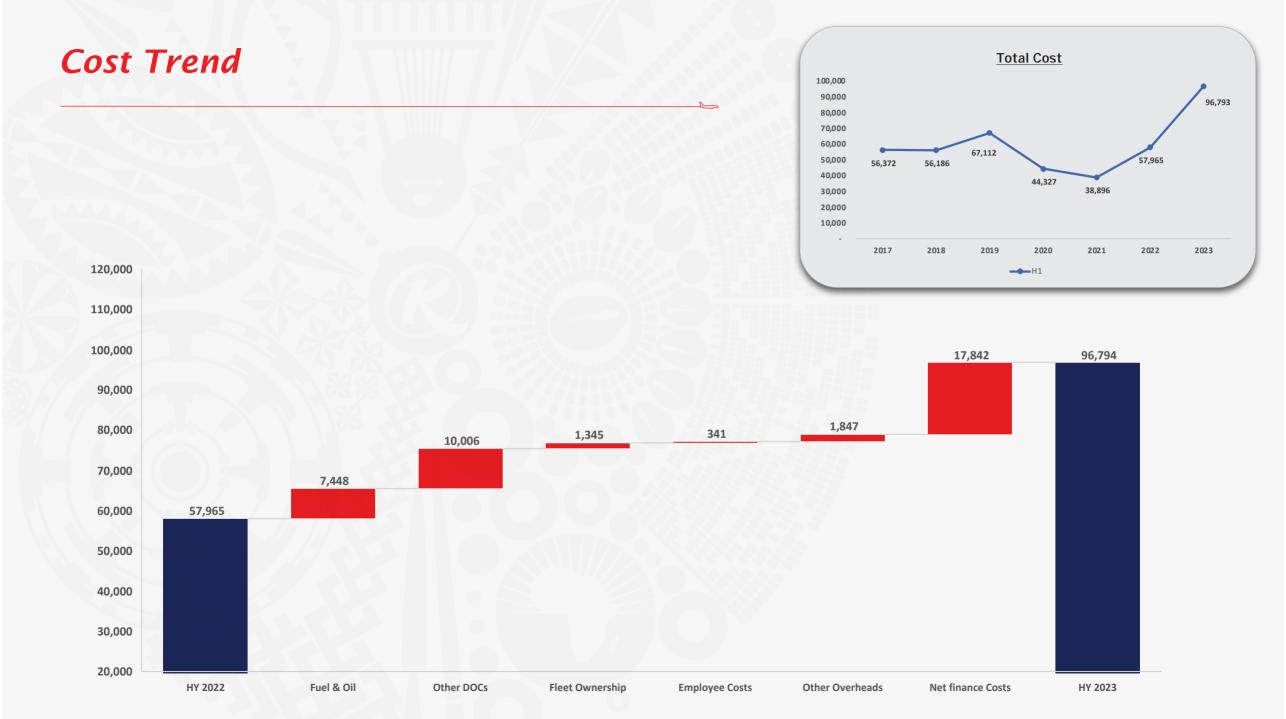
Hellen Mwariri Chief Finance Officer

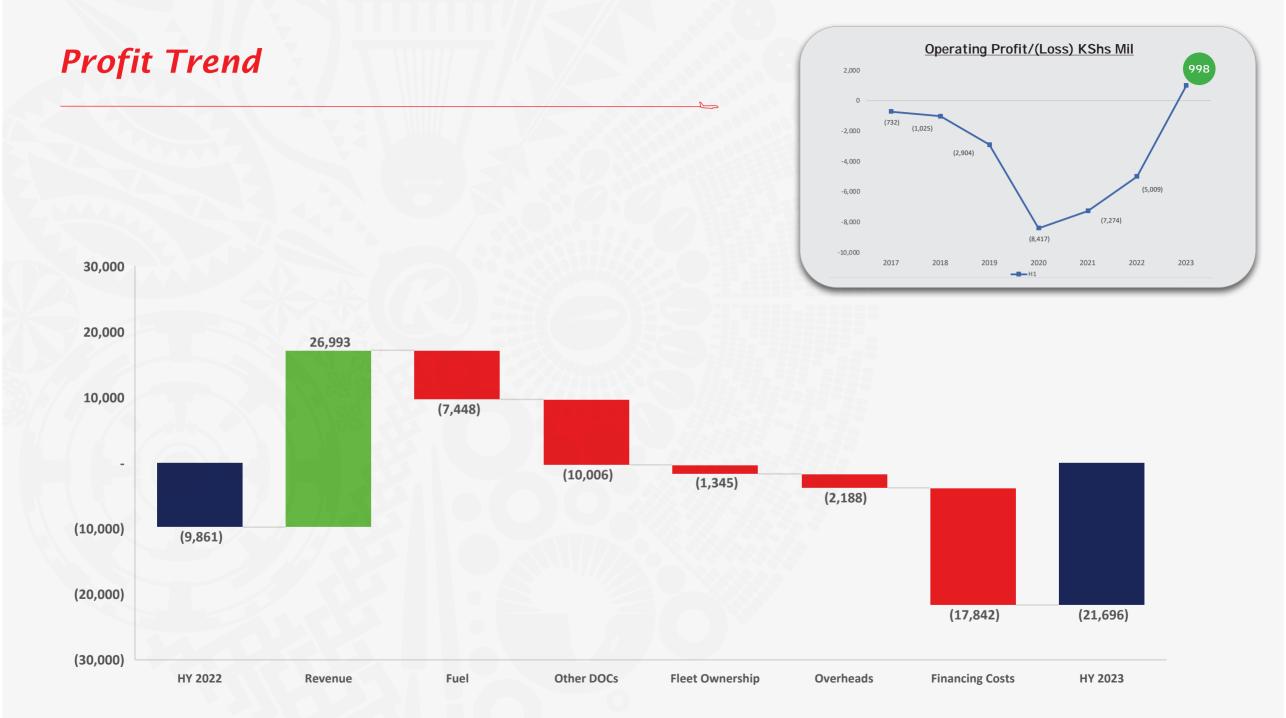


Financial Highlights









Summary of Consolidated Income Statement

	Jun-23	Jun-22	
	KShs. Mil	KShs. Mil	Delta
Total Income	75,097	48,104	56%
Total Operating Costs	(74,099)	(53,113)	-40%
Operating Profit (Loss)	998	(5,009)	120%
Operating Margin %	1.3	(10.4)	
Finance costs	(22,808)	(4,960)	-360%
Interest Income	114	107	-7%
Loss before Tax	(21,696)	(9,861)	-120%
Taxation	(7)	(24)	72%
Net loss after tax	(21,703)	(9,885)	-120%
Net Margin %	(28.9)	(20.6)	
EBITDAR Margin %	14.7	7.8	

Summary of Consolidated Statement of Financial Position

	Jun 2023 KShs M	Dec 2022 KShs M
Assets		
Non-current assets	119,938	127,241
Current assets	48,382	41,671
TOTAL ASSETS	168,320	168,912
EQUITY AND LIABILITIES		
Equity attributable to owners	(133,282)	(108,140)
Non-controlling interest	64	50
TOTAL EQUITY	(133,217)	(108,090)
Liabilities		
Non - current liabilities	176,755	159,728
Current liabilities	124,782	117,274
	301,537	277,002
TOTAL EQUITY AND LIABILITIES	168,320	168,912

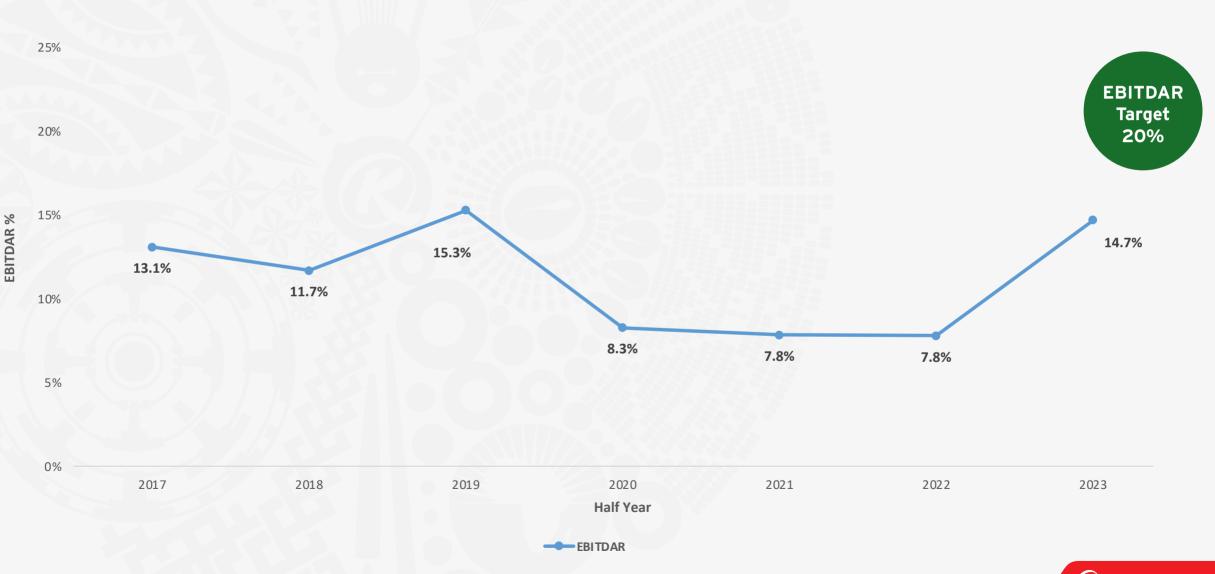
Summary of Consolidated statement of Cash flow

	Jun-2023 Ksh Mil	Jun-2022 Ksh Mil
Cachilawa from onerating activities	234535367355	
Cashflows from operating activities		
Cash generated from operations	14,450	7,313
Interest Received	114	107
Interest Paid	(4,831)	(1,949)
Income Taxes Paid	(26)	(27)
Net cash generated from operating activities	9,707	5,444
Net cash used in investing activities	(2,799)	(7,512)
Net cash used in financing activities	(8,639)	5,845
(Decrease)/Increase in cash & cash equivalents	(1,731)	3,777
Cash & Cash equivalent at beginning	9,633	6,095
Cash & Cash equivalent at end	7,902	9,872

Mr. Allan Kilavuka Group MD & CEO



KQ Group EBITDAR evolution



Kenya Airways

KQ Group Operating Profit/(Loss) trends



Operating Profit /(Loss) Kes' Mil



Future Outlook

Expansion

- Fleet optimization
 - Additional Cargo freighter
- Jambojet fleet expansion
- Maintainance Repair Overhaul (MRO)
- Approved Training Organisation(ATO)



Recapitalization of the business



Diversification

- KQ Health expansion
- Fahari Aviation









Thank You